

# **Evolution**<sup>™</sup> Series

### **Evolution™ Series - The Next Generation of Floor Boxes**

**Wiremold®** Evolution™ Series Floor Boxes are the latest advancement in the most complete and innovative line of floor solutions in the industry.

In addition to a unique design that allows the same floor box to be used in multiple floor applications, high capacity and multi-functional capabilities make Evolution Series Floor Boxes ideal for areas where large capacity audio/video, power and communication services are needed. Ranging in size from 6- to 10-gangs of capacity, these boxes have completely finished interiors with removable modules that provide easy access for reconfiguring services. Evolution Series Floor Boxes are an ideal option for installations where services are constantly evolving, such as commercial offices, conference rooms, stages, and entertainment venues.



New Evolution Series Floor Boxes provide increased capacity options and a variety of innovations not available in any other floor boxes.

#### FEATURES & BENEFITS

#### One box many applications.

Evolution Series Floor Boxes are designed to work in concrete, raised and wood floor applications and are fully adjustable both pre- and post-concrete pour. A single box can be specified for multiple floor types without having to order additional components or accessories.



In addition to having removable dividers and a tunnel feature that allows all compartments to be connected, the modules are removable through the top or back of the floor box. This allows for easier installations and facilitates moves, adds and changes without having to disconnect services, saving time and money.



Concrete Floors



Wood Floors





#### Audio/Video Design.

Evolution Series Floor Boxes have been developed specifically with the A/V industry in mind. With 3 1/2" - 3 7/8" [89mm x 98mm] of wiring

y and the second second

capacity behind each device plate, these boxes will accept devices from leading A/V manufacturers including Extron® Electronics and Crestron®.

#### Durable 180° articulating hinge.

Hinge design enables covers to open a full 180° and lie flat on the floor surface with the durability to support a large cover. Provides easy access to all

interior modules and activations while reducing tripping hazards.



#### FEATURES & BENEFITS (continued)

#### Auto-close egress doors.

Cable egress doors lock in position when open, and automatically closees around wires to protect cabling and reduce trip hazards.



#### Accepts standard size wall plates.

**Evolution Series Floor** Boxes accept industry standard single-, double- and triplegang wall plates from industry leading manufacturers.



■ Multiple size

knockouts.

All Evolution Series Floor Boxes are available with multiple trade size knockouts ranging in size from 3/4" to 2" allowing for multiple activations and wiring configurations.



#### Die cast aluminum cover assemblies.

**Evolution Series** Floor Box Covers have been designed to work on multiple floor surfaces and are manufactured from die cast



aluminum to provide strength and style. Decorative powder coat colors (black, brass, bronze, gray and nickel) will complement any room décor.

#### **■** Finished interior.

Fully finished interior removes the unfinished industrial look while increasing visibility, making it easier to see where to plug in devices.



#### ■ Cable Management.

Allows multiple cables to be organized and controlled for easier cable egress.



#### ■ Large capacity.

6- to 10-gangs of capacity to accommodate power, communications, and A/V devices. A minimum of 5" [127mm] of space between devices providing ample space for hand access when plugging and unplugging into the devices.



#### **■** Furniture Feed.

Designed to be installed in concrete, raised and wood floors. Provides large capacity feeds (up to 2"). Trade size knockouts for power, communications and A/V devices.



#### Fire Classified.

**Evolution Floor Box** has been designed to maintain the fire rating of the floor for up to 2 hours.



#### Bare (polished) concrete and terrazzo applications.

**Evolution Series Floor Box** has been designed to be installed into bare (polished) concrete and terrazzo floors.



#### Suitable for use in air handling spaces.

In accordance with Sec 300-22(c) of the National Electric Code.

#### ■ Meets ADA Accessibility Guidelines.

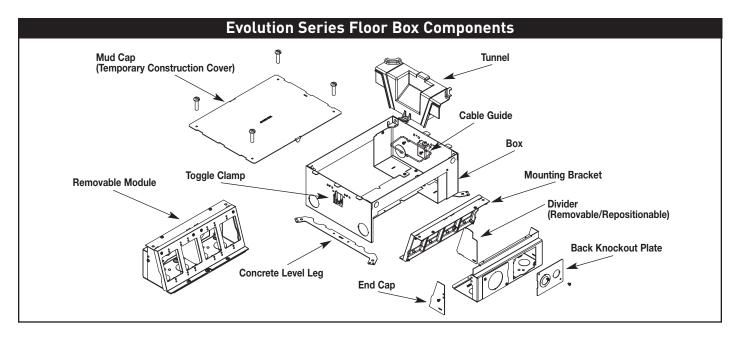
Trim flange is designed to meet the ADA Accessibility Guidelines as it pertains to ADA Standard 4.5, which addresses the change in floor and ground surface levels.

#### ■ TopGuard™ Protection.

Evolution Series Floor Box covers meet and exceed UL scrub water exclusion requirements for tile, carpet, wood, bare concrete and terrazzo floor coverings.

#### ■ UL Listed and Fire Classified to U.S. and Canadian safety standards.

UL Classified to maintain the integrity of 2-hour fire rated floor structures.



<b>Evolution Series</b>	Floor Bo	x Model	Selection	n Guide							
EVOLUTION FLOOR BOX MODEL	EFB6S	EFB6S-OG	EFB6S-FC	EFB8S	EFB8S-OG	EFB8S-FC	EFB10S	EFB10S-OG	EFB10S-FC	EFBFF	EFBFF-OG
INSTALL FLOOR TYPE: Concrete Floor Raised Floor Wood Floor	YES YES YES	YES	YES	YES YES YES	YES	YES	YES YES YES	YES	YES	YES YES YES	YES
BOX TYPE:	Standard	On-Grade	Fire Classified	Standard	On-Grade	Fire Classified	Standard	On-Grade	Fire Classified	Furniture Feed	Furniture Feed
BOX CAPACITY:	6-Gangs	6-Gangs	6-Gangs	8-Gangs	8-Gangs	8-Gangs	10-Gangs	10-Gangs	10-Gangs	2-Gangs	2-Gangs
DEPTH BEHIND PLATES:	3 7/8" [98mm]	3 7/8" [98mm]	3 7/8" [98mm]	3 1/2" [89mm]	3 1/2" [89mm]	3 1/2" [89mm]	3 1/4" [81mm]	3 1/4" [81mm]	3 1/4" [81mm]	N/A	N/A
REMOVABLE MODULES:	YES	YES	YES	YES	YES	YES	YES	YES	YES		
DEVICE PLATE SIZE:	Uses Standard Size Device Plates: Single-Gang (2 3/4" x 4 1/2") [70mm x 114mm] Uses Standard Size Device Plates: Single-Gang (2 3/4" x 4 1/2") Double-Gang (4 9/16" x 4 1/2") Triple-Gang (6 3/8" x 4 1/2") Uses non-standard size Device Plates (4.652" x 2.302") [117mm x 58mm]										
COVERS: COLORS:	EFB610CTC Series, EFB610BTC Series, EFB610CT Series, EFB610BT Series Black, Gray, Brass, Nickel, Bronze							FPFFTC Series Black, Gray, Brass, Nickel, Bronze, Brushed Aluminum			
FLOOR SURFACE:	Carpet, Tile, Wood, Bare (Polished) Concrete & Terrazzo Carpet, Tile & Wood										
KO SIZE RANGE: (Trade Size)	3/4" to 2"	3/4" to 1 1/4"	1 1/4"	3/4" to 2"	3/4" to 2"	1 1/4"	3/4" to 2"	1" to 2"	1 1/4"	1/2" to 2"	1/2" to 2"
FIRE RATING: (Hours)			Up to 2 Hours			Up to 2 Hours			Up to 2 Hours		
NOTES:	Covers open full 180°, Slide cable egress doors, Painted interior										

<b>Evolution Series Floor Box Compartment Volumes</b>						
MODEL	OUTER COMPA	RTMENTS (Each)	CENTER COMPARTMENTS (Each)			
EFB6 Series	32 in.³	[524ml]	38.5 in. <sup>3</sup>	[630ml]		
EFB8 Series	27.5 in. <sup>3</sup>	[450ml]	34 in. <sup>3</sup>	[557ml]		
EFB10 Series	23.5 in. <sup>3</sup>	[385ml]	27.5 in. <sup>3</sup>	[450ml]		
EFBFF Series	64.5 in. <sup>3</sup>	[1056ml]	64.5 in. <sup>3</sup>	[1056ml]		

#### **Evolution Series EFB6 Floor Box Ordering Information**

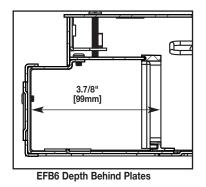
#### Catalog No./Item

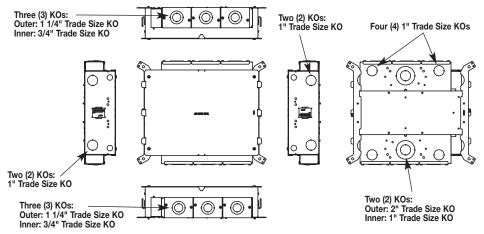
#### **Description/Specifications**

# EFB6S 15 1/8" [384mm] 4 1/16" [103mm]

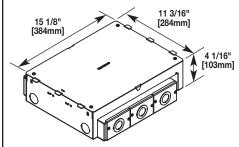
6-Gang Floor Box – has been designed to be installed in concrete floors, raised floors, & wood floor applications. Box has a fully finished interior to assist plugging and unplugging of devices. Designed to work with standard size wall plates. Included with the box: Protective/Disposable cover, tunnel system for connecting the two modules of compartments, two (2) removable modules, two (2) toggle clamps to secure box to raised and wood floors, two (2) cable management guides, two (2) leveling support legs for concrete applications and trade size knockouts ranging in size from 3/4" to 2" trade size. Box is compatible with Wiremold® Walkerflex Modular Wiring System. Custom options are available upon request.

NOTE: For use on bare (polished) concrete or terrazzo floors EFB610-CTR must be used. (Sold separately.)



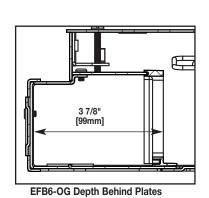


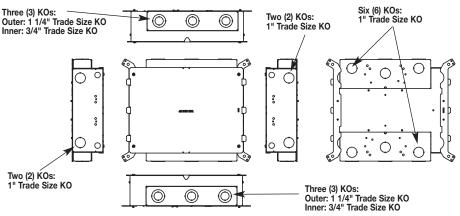
#### EFB6S-OG



**6-Gang Floor Box** – has been designed to be installed in both on-grade and above grade concrete floor applications. Box has an epoxy coating that allows the box to be placed in on-grade applications without the need for additional vapor barriers. Designed to work with standard size wall plates. **Included with the box:** protective/disposable cover, tunnel system for connecting the two modules of compartments, two (2) removable modules, two (2) cable management guides, two (2) leveling support legs for concrete applications and trade size knockouts ranging in size from 3/4" to 1 1/4". Custom options are available upon request.

NOTE: For use on bare (polished) concrete or terrazzo floors EFB610-CTR must be used. (Sold separately.)

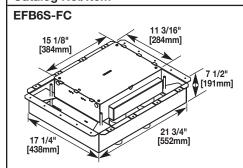




#### Evolution Series EFB6 Floor Box Ordering Information (continued)

#### Catalog No./Item

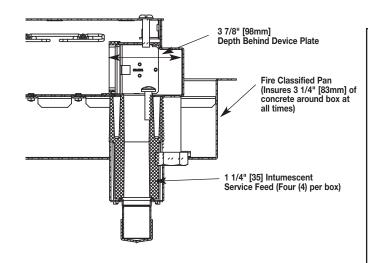
#### **Description/Specifications**



**6-Gang Fire Classified Floor Box** – has been designed to be installed in above grade concrete floors while maintaining the fire classification of the floor. This box is classified to be used in 2-hour fire rated floors. Designed to accept standard size wall plates. **Included with the box:** protective/disposable cover, tunnel system for connecting the two modules of compartments, fire classified pan, two (2) removable modules, four (4) 1 1/4 intumescent conduit feeds and two (2) cable management guides.

NOTE: For use on bare (polished) concrete or terrazzo floors EFB610-CTR must be used. (Sold separately.)

NOTE: Designed for new construction applications.



### Outlet Boxes and Fittings Classified for Fire Resistance Legrand/Wiremold (R8209)

Type EFB6S-FC, EFB8S-FC and EFB10S-FC preset electrical insert for use in 2-hour fire rated D900 Series Floor-Ceiling designs constructed with nominal 2" or 3" deep fluted steel floor units having a nominal 5" wide valley and crests spaced 12" OC, with a minimum 3 1/4" [83mm] thickness of structural concrete topping. The assembly preset electrical insert with floor plate kit and service activations fitting will not reduce the 2-hour fire rating of the floor assembly when installed in accordance with the installation instructions accompanying the preset electrical insert and when the preset electrical insert are spaced 2' [0.61m] OC with not more than one unit per 4 square feet [0.37m²] of floor area in each span.

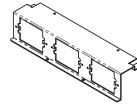
# Evolution Series 6-Gang Floor Box Accessories Ordering Information Catalog No./Item Description/Specifications EFB6SM Module - Bank of three (3) EFB6-11/4 Knockout Plate - Has one (1)



Module – Bank of three (3) compartments that accept power, communications and audio/video devices. Accepts standard size (2 3/4" x 4 1/2" [70mm x 114mm]) device plates. Includes device bracket, back plate, three (3) knockout plates (3/4"/1 1/4" concentric), two (2) end caps and one (1) divider.

NOTE: Module will fit on either side of the floor box.

# EFB6S-MB Mounting Bracket – hold up to three (3) devices of power, communications or audio/video devices. Bracket accepts standa



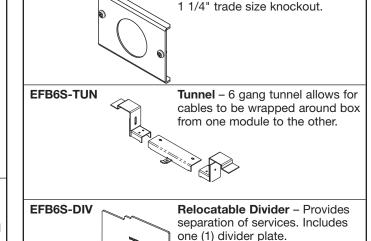
three (3) devices of power, communications or audio/video devices. Bracket accepts standard size (2 3/4" x 4 1/2" [70mm x 114mm]) device plates sold separately by others.

**Device Plate** – holds 2 Extron<sub>®</sub> Electronics AAP devices. Device plate dimensions: 2 3/4" x 4 1/2" [69mm x 114mm].

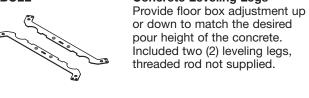
**EFB-MAAP**Device Plate – holds 4 Extron<sub>®</sub>
Electronics MAAP devices. Device
plate dimensions: 2 3/4" x 4 1/2"
[69mm x 114mm].

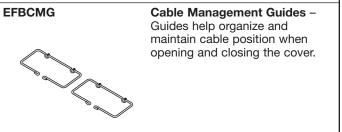
**EFB-MOS**Device Plate – European device plate acceptes up to [45mm x 67.5mm] Arteor device. Device plate dimensions: 2 3/4" x 4 1/2" [69mm x 114mm].

EFB6-3/4 Knockout Plate – Has one (1) 3/4" trade size knockout.







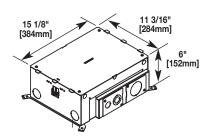


#### **Evolution Series EFB8 Floor Box Ordering Information**

#### Catalog No./Item

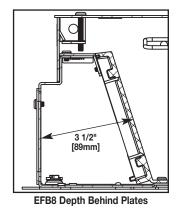
#### **Description/Specifications**

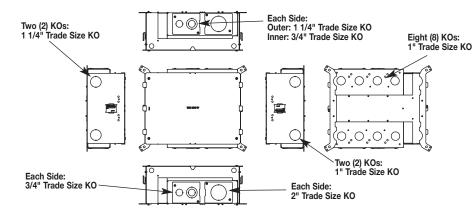
#### EFB8S



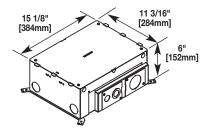
**8-Gang Floor Box** – has been designed to be installed in concrete floors, raised floors, & wood floor applications. Box has a fully finished interior to assist plugging and unplugging of devices. Designed to work with standard size wall plates. **Included with the box:** protective/disposable cover, tunnel system for connecting the two modules of compartments, two (2) removable modules, two (2) toggle clamps to secure box to raised and wood floors, two (2) cable management guides, two (2) leveling support legs for concrete applications and trade size knockouts ranging in size from 3/4" to 2". Box is compatible with Wiremold® Walkerflex Modular Wiring System. Custom options are available upon request.

NOTE: For use on bare (polished) concrete or terrazzo floors EFB610-CTR must be used. (Sold separately.)



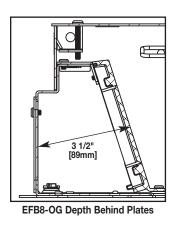


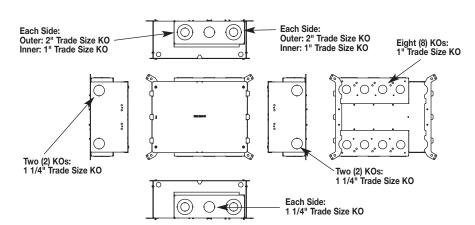
**EFB8S-OG** 



**8-Gang Floor Box** – has been designed to be installed in both on-grade and above grade concrete floor applications. Box has an epoxy coating that allows the box to be placed in on-grade applications without the need for additional vapor barriers. Designed to work with standard size wall plates. **Included with the box:** protective/disposable cover, tunnel system for connecting the two modules of compartments, two (2) removable modules, two (2) cable management guides, two (2) leveling support legs for concrete applications, trade size knockouts ranging in size from 3/4" to 2". Custom options are available upon request.

NOTE: For use on bare (polished) concrete or terrazzo floors EFB610-CTR must be used. (Sold separately.)

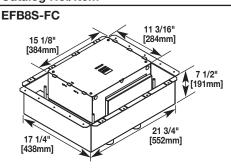




#### **Evolution Series EFB8 Floor Box Ordering Information (continued)**

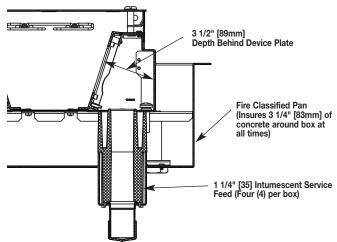
#### Catalog No./Item

#### **Description/Specifications**



**8-Gang Fire Classified Floor Box** – has been designed to be installed in above grade concrete floors while maintaining the fire classification of the floor. This box is classified for use in 2-hour fire rated floors. Designed to work with standard size wall plates. **Included with the box:** protective/disposable cover, tunnel system for connecting the two modules of compartments, fire classified pan, two (2) removable modules, four (4) 1 1/4 intumescent conduit feeds and two (2) cable management guides.

NOTE: For use on bare (polished) concrete or terrazzo floors EFB610-CTR must be used. (Sold separately.)



### Outlet Boxes and Fittings Classified for Fire Resistance Legrand/Wiremold (R8209)

Type EFB6S-FC, EFB8S-FC and EFB10S-FC preset electrical insert for use in 2-hour fire rated D900 Series Floor-Ceiling designs constructed with nominal 2" or 3" deep fluted steel floor units having a nominal 5" wide valley and crests spaced 12" OC, with a minimum 3 1/4" [83mm] thickness of structural concrete topping. The assembly preset electrical insert with floor plate kit and service activations fitting will not reduce the 2-hour fire rating of the floor assembly when installed in accordance with the installation instructions accompanying the preset electrical insert and when the preset electrical insert are spaced 2' [0.61m] OC with not more than one unit per 4 square feet [0.37m²] of floor area in each span.

#### **Evolution Series 8-Gang Floor Box Accessories Ordering Information**

#### Catalog No./Item

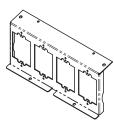
**EFB8SM** 

#### **Description/Specifications**

Module – Bank of four (4) compartments that accept power, communications and audio/video devices. Accepts standard size (2 3/4" x 4 1/2") [70mm x 114mm] device plates. Includes one device bracket, one back plate, two (2) knockout plates, two (2) end caps and one divider.

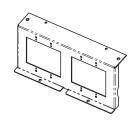
NOTE: Module will fit on either side of the floor box.

### EFB8S-MB



Mounting Bracket – holds up to four (4) devices for power, communications or audio/video. Bracket accepts standard size (2 3/4" x 4 1/2" [70mm x 114mm]) device plates sold separately by others.

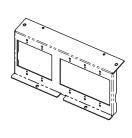
#### Catalog No./Item EFB8S-22GMB



#### **Description/Specifications**

Mounting Bracket – Equipped with two (2) 2-gang standard size device openings for a standard 2-gang (4 9/16" x 4 1/2" [116mm x 114mm]). Ideal for 2-gang A/V devices such as Crestron® 2-gang digital media devices. Device plates and devices supplied by others.

#### EFB8S-23GMB



Mounting Bracket – Equipped with one 2-gang standard size device opening and one 3-gang standard size device opening.

Accepts a standard 2-gang (4 9/16" x 4 1/2" [116mm x 114mm]) and a 3-gang (6 3/8" x 4 1/2" [162mm x 114mm]) device plate. Ideal for 2-gang A/V devices such as Crestron® 2-gang and 3-gang digital media devices. Device plates and devices supplied by others.

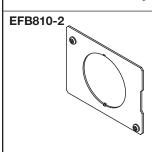
#### **Evolution Series 8-Gang Floor Box Accessories Ordering Information** Catalog No./Item **Description/Specifications** Catalog No./Item **Description/Specifications EFB-AAP** Device Plate - holds two (2) EFB810S-TUN Tunnel – For EFB8 Series and Extron® Electronics AAP devices. EFB10 Series boxes. Tunnel Device plate dimensions: 2 3/4" x allows cables to be wrapped 4 1/2" [69mm x 114mm]. around box from one module to the other. Device Plate - holds four (4) **EFB-MAAP** Extron<sub>®</sub> Electronics MAAP devices. Device plate dimensions: 2 3/4" x 4 1/2" [69mm x 114mm]. **EFB8S-DIV** Relocatable Divider - Provides separation of services. Includes one divider plate. **EFB-MOS Device Plate -** European device plate acceptes up to [45mm x 67.5mm] Arteor device. Device plate dimensions: 2 3/4" x 4 1/2" [69mm x 114mm]. **EFBCLL** Concrete Leveling Legs - Legs

EFB810-3/4-3/4

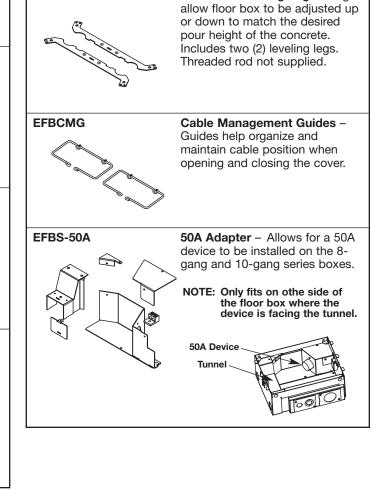
Knockout Plate – Has two (2) 3/4" trade size knockouts.

EFB810-3/4-11/4

**Knockout Plate** – Has one 3/4" and one 3/4"/1 1/4" concentric trade size knockout.



Knockout Plate – Has one 2" trade size knockout.

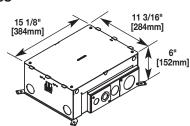


#### **Evolution Series EFB10 Floor Box Ordering Information**

#### Catalog No./Item

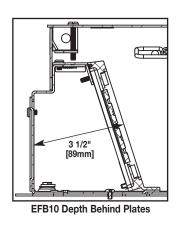
#### **Description/Specifications**

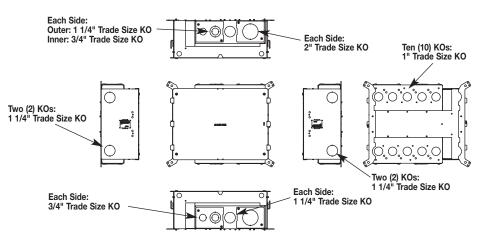
#### EFB10S



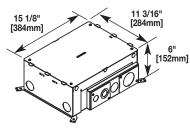
**10-Gang Floor Box** – has been designed to be installed in concrete floors, raised floors, & wood floor applications. Box has a fully finished interior to assist plugging and unplugging of devices. **Included with the box:** protective/disposable cover, tunnel system for connecting the two modules of compartments, two (2) removable modules, two (2) toggle clamps to secure box to raised and wood floors, two (2) cable management guides, two (2) leveling support legs for concrete applications, trade size knockouts ranging in size from 3/4" to 2". Box is compatible with Wiremold® Walkerflex Modular Wiring System. Custom options are available upon request.

NOTE: For use on bare (polished) concrete or terrazzo floors EFB610-CTR must be used. (Sold separately.)



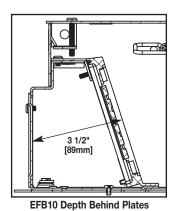


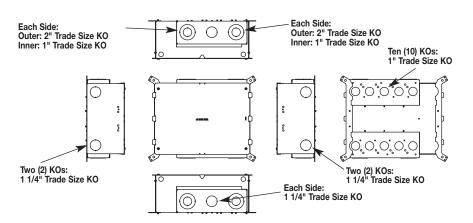
#### EFB10S-OG



**10-Gang Floor Box** – has been designed to be installed in both on-grade and above grade concrete floor applications. Box has an epoxy coating that allows the box to be placed in on-grade applications without the need for additional vapor barriers. **Included with the box:** protective/disposable cover, tunnel system for connecting the two modules of compartments, two (2) removable modules, two (2) cable management guides, two (2) leveling support legs for concrete applications and trade size knockouts ranging in size from 3/4" to 1 1/4". Custom options are available upon request.

NOTE: For use on bare (polished) concrete or terrazzo floors EFB610-CTR must be used. (Sold separately.)





# Evolution Series EFB10 Floor Box Ordering Information (continued) Description/Specifications

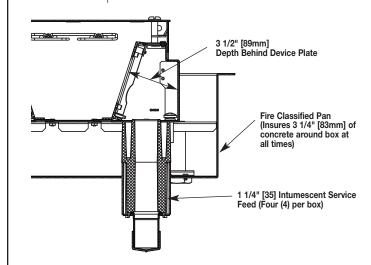
Catalog No./Item

EFB10S-FC

15 1/8"
[384mm]
[384mm]
7 1/2"
[191mm]
[438mm]

**10-Gang Fire Classified Floor Box** – has been designed to be installed in above grade concrete floors while maintaining the fire classification of the floor. This box is classified for use in 2-hour fire rated floors. **Included with the box:** protective/ disposable cover, tunnel system for connecting the two modules of compartments, fire classified pan, two (2) removable modules, four (4) 1 1/4" trade size intumescent conduit feeds and two (2) cable management guides.

NOTE: For use on bare (polished) concrete or terrazzo floors EFB610-CTR must be used. (Sold separately.)



## Outlet Boxes and Fittings Classified for Fire Resistance Legrand/Wiremold (R8209)

Type EFB6S-FC, EFB8S-FC and EFB10S-FC preset electrical insert for use in 2-hour fire rated D900 Series Floor-Ceiling designs constructed with nominal 2" or 3" deep fluted steel floor units having a nominal 5" wide valley and crests spaced 12" OC, with a minimum 3 1/4" [83mm] thickness of structural concrete topping. The assembly preset electrical insert with floor plate kit and service activations fitting will not reduce the 2-hour fire rating of the floor assembly when installed in accordance with the installation instructions accompanying the preset electrical insert and when the preset electrical insert are spaced 2' [0.61m] OC with not more than one unit per 4 square feet [0.37m²] of floor area in each span.

#### Evolution Series 10-Gang Floor Box Accessories Ordering Information Catalog No./Item **Description/Specifications** Catalog No./Item **Description/Specifications** EFB10SM Module - Bank of five (5) EFB10-B Device Plate - Blank compartments that accept power, device plate. Device plate communications and audio/video dimensions: 2.3" x 4.652" devices. Accepts EFB10 Series [58mm x 118mm]. device plates (2 1/32" x 4 5/8") [58mm x 117mm]. Includes one mounting bracket, one back plate. one divider, two (2) end caps and two (2) knockout plates. Device plates sold separately. **Device Plate -** Duplex EFB10-DP device plate. Device plate NOTE: Module will fit on either side of the floor box. dimensions: 2.3" x 4.652" [58mm x 118mm]. EFB10S-MB Mounting Bracket - hold up to five (5) devices for power, communications or audio/video. Bracket accepts EFB10 Series device plates (2 1/32" x 4 5/8") **EFB10-DEC** Device Plate - Decorator style [58mm x 117mm] device plates device plate. For use with sold separately. decorator style receptacles, GFCI receptacle, and decorator style audio/video devices. Device plate dimensions: 2.3" x 4.652" [58mm x 118mm].

#### **Evolution Series 10 Gang Floor Box Accessories Ordering Information** Catalog No./Item **Description/Specifications** Catalog No./Item **Description/Specifications** Knockout Plate – Single receptacle 1.39" [35mm]. EFB10-S1 **EFB10-MAAP** Device Plate - holds four (4) Extron<sub>®</sub> Electronics MAAP devices. diameter. Device plate Device plate dimensions: 2.3" x dimensions: 2.3" x 4.652" 4.652" [58mm x 118mm]. [58mm x 118mm]. EFB10-S2 Knockout Plate - Single **EFB10-MOS Device Plate –** [45mm x 67.5mm] receptacle 1.59" [40mm]. device plate. Device plate dimensions: 2.3" x 4.652" diameter. Device plate dimensions: 2.3" x 4.652" [58mm x 118mm]. [58mm x 118mm]. EFB810-3/4-3/4 Knockout Plate - Has two (2) EFB10-6AB Device Plate - Accepts up to 3/4" trade size knockouts. three (3) dual Wiremold Open System communication adapters. Adapters sold separately. Device plate dimensions: 2.3" x 4.652" [58mm x 118mm]. EFB810-3/4-11/4 Knockout Plate - Has one 3/4" and one 3/4"/1 1/4" EFB10-3S2 **Device Plate** – Accepts up to concentric trade size knockout. three (3) Ortronics® Series II devices. Ortronics® devices sold separately. Device plate dimensions: 2.3" x 4.652" [58mm x 118mm]. EFB810-2 Knockout Plate - Has one 2" trade size knockout. **EFB10-2C** Device Plate - Accepts one dual Wiremold Open System adapter, or one Ortronics® Series II adapter, or one Ortronics® TracJack adapter. Adapters sold separately. Device plate dimensions: 2.3" x 4.652" [58mm x 118mm]. **EFB810S-TUN** Tunnel - For EFB8 Series and EFB10 Series boxes. Tunnel allows cables to be wrapped **EFB10-AAP** Device Plate - holds two (2) around box from one module to Extron<sub>®</sub> Electronics AAP devices. the other. Device plate dimensions: 2.3" x 4.652" [58mm x 118mm].

#### **Evolution Series 10 Gang Floor Box Accessories Ordering Information** Catalog No./Item **Description/Specifications** Catalog No./Item **Description/Specifications EFBCMG EFB10S-DIV** Relocatable Divider - Provides Cable Management Guides separation of services. Includes Guides help organize and one divider plate. maintain cable position when opening and closing the cover. EFBS-50A **50A Adapter** – Allows for a 50A device to be installed on the 8 **EFBCLL** Concrete Leveling Legs - Legs gang and 10 gang series boxes. allow floor box to be adjusted up NOTE: Only fits on othe side of or down to match the desired the floor box where the pour height of the concrete. device is facing the tunnel. Includes two (2) leveling legs. Threaded rod not supplied. 50A Device Tunnel

#### **Description/Specifications** Catalog No./Item EFB610CTCBK Surface Style Cover with **EFB610CTCGY** Carpet Insert - Die cast aluminum **EFB610CTCBS** cover assembly designed to be used on top of the floor covering. **EFB610CTCNK** EFB610CTCBZ Available in the following powder coated finishes: black (BK), gray (GY), brass (BS), nickel (NK) and bronze (BZ). For use on Evolution Series 6-, 8- and 10-gang floor boxes (EFB6, EFB8 and EFB10). NOTE: Depth of recess area in 16 3/8 12 1/2" plate is 1/4" [6.35mm]. [416mm] [318mm]

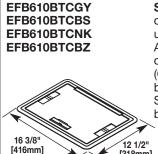
**EFB610CTGY** EFB610CTBS EFB610CTNK EFB610CTBZ 16 3/81 12 1/2" [416mm]

EFB610CTBK

**EFB610BTCBK** 

Flush Style Cover with Carpet Insert - Die cast aluminum cover assembly designed to be used level (flush) with finish floor covering. Available in the following powder coated finishes: black (BK), gray (GY), brass (BS), nickel (NK) and bronze (BZ). For use on Evolution Series 6-, 8- and 10gang floor boxes (EFB6, EFB8 and EFB10).

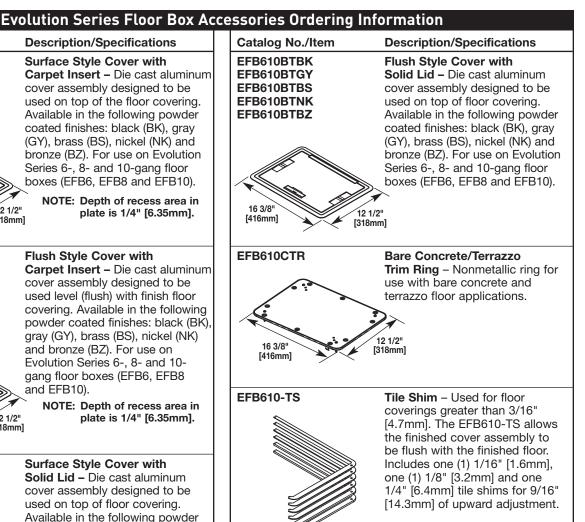
> NOTE: Depth of recess area in plate is 1/4" [6.35mm].



Surface Style Cover with Solid Lid - Die cast aluminum cover assembly designed to be used on top of floor covering. Available in the following powder coated finishes: black (BK), gray (GY), brass (BS), nickel (NK) and bronze (BZ). For use on Evolution Series 6-, 8- and 10-gang floor boxes (EFB6, EFB8 and EFB10).

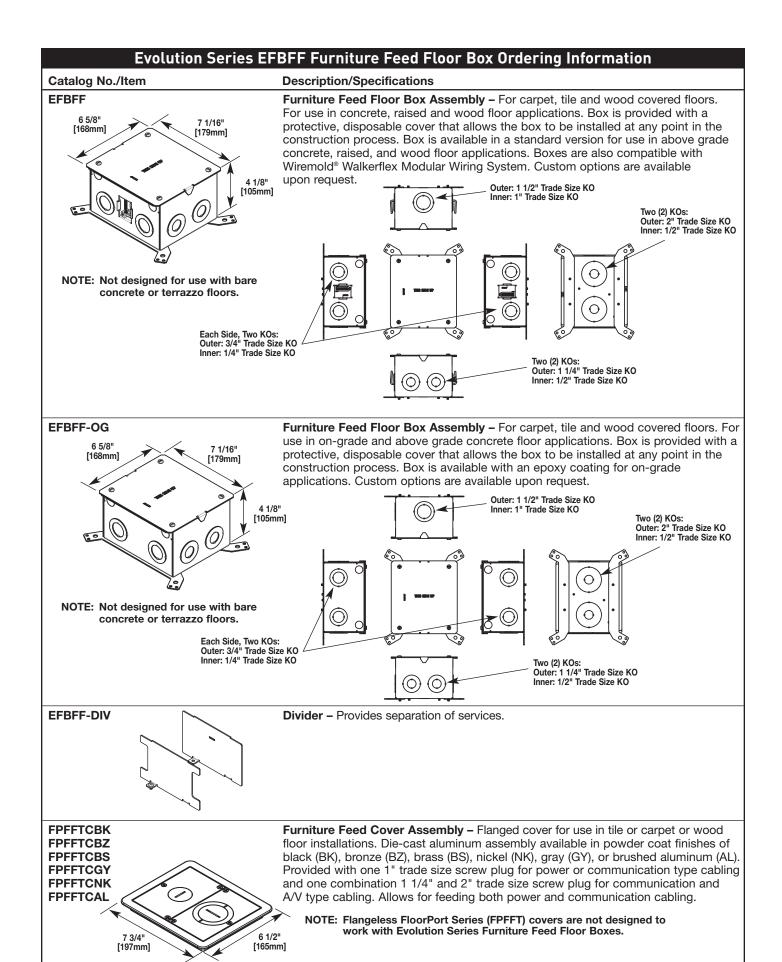
Load Capacities for Evolution Series Floor Box Cover Assemblies				
CATALOG NUMBERS	MAXIMUM LOAD IN POUNDS			
EFB610BTC Series	1800			
EFB610CTC Series	1800			
EFB610BT Series	1800			
EFB610CT Series	1800			

NOTE: Load applied through a 3" [76mm] mandrel in center of the cover. Loads above are static loads only and do not pertain to rolling loads.





Evolution Series Floor Box Covers are available in powder coated finishes of: (L to R) gray, nickel, bronze, brass and black.



#### NOTES



#### WIREMOLD

U.S. and International:

60 Woodlawn Street • West Hartford, CT 06110 1-800-621-0049 • FAX 860-232-2062 • Outside U.S. 860-233-6251

#### Canada:

570 Applewood Crescent • Vaughan, Ontario L4K 4B4 1-800-723-5175 • FAX 905-738-9721

ED1662R1 - Updated August 2011 - For latest specs visit www.legrand.us/wiremold

